Center for American Progress Action Fund



#### THE FLORIDA PUERTO RICAN ELECTORATE

#### SURVEY FINDINGS



October 5, 2016

## The Research

- N=504 Puerto Rican registered voters in Florida
  - > 57% island-born; 43% U.S. mainland born
- Margin of error is +/- 4.4%
- > Field Dates: September 17 September 26, 2016
- > Blended live-call landline and mobile, and online
- > Available in Spanish or English at subject's discretion
- Content
  - Interest and Engagement in 2016 election
  - Candidate favorability and vote
  - Issue priorities and positions

Center for American Progress Action Fund

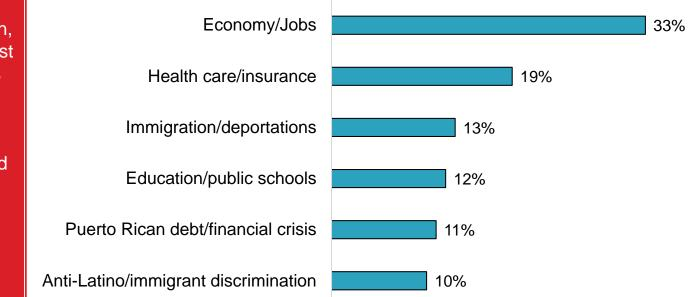


#### PRIORITY ISSUES AND CANDIDATE PREFERENCES

## **Priority Issues**

Thinking about the 2016 election, what are the most important issues facing Puerto Ricans and Latinos that politicians should address?

[open-ended, up to two recorded]



Latino Decisions

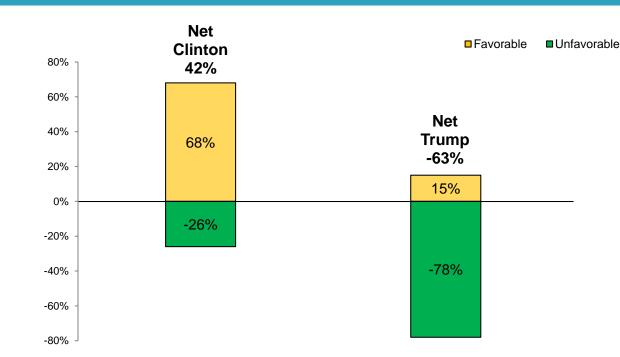
# **Priority Issues**

Thinking about			
the 2016 election,			
what are the most			
important issues			
facing Puerto			
Ricans and			
Latinos that			
politicians should			
address?			

[open-ended, up to two recorded]

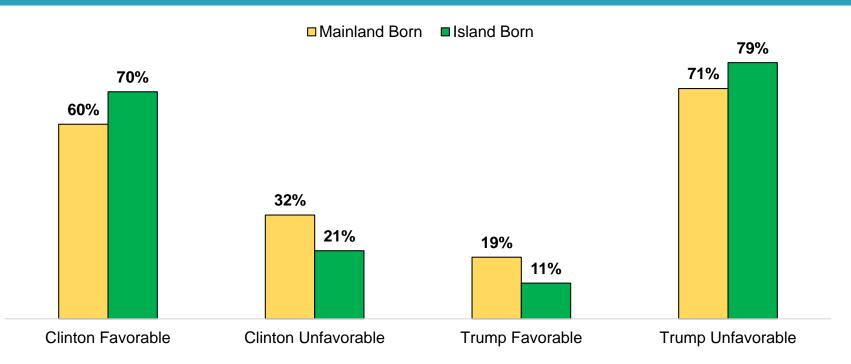
	Total	Mainland Born	Island Born
Economy and Jobs	33%	28%	37%
Health care or health insurance	<b>19%</b>	22%	17%
Immigration or deportations	13%	11%	14%
Education or public schools	12%	12%	11%
Puerto Rican debt/financial crisis	11%	11%	11%
Anti-Latino or immigrant discrimination	10%	14%	7%

## **Presidential Candidate Favorability**



#### Presidential Candidate Favorability by Nativity

7



Latino Decisions

## Senate Candidate Favorability

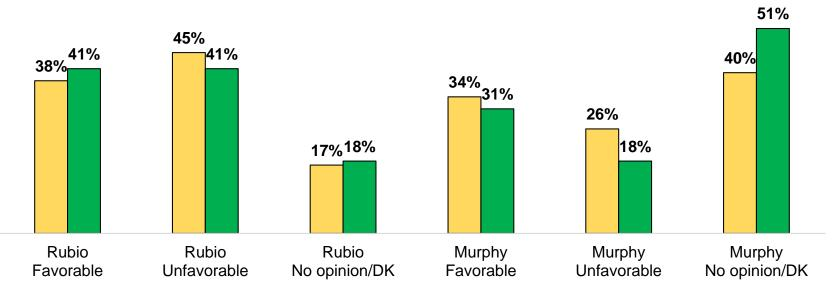


8

Latino Decisions

## Senate Candidate Favorability by Nativity

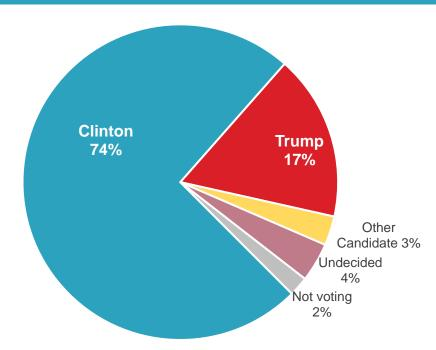
■ Mainland Born ■ Island Born



Latino Decisions

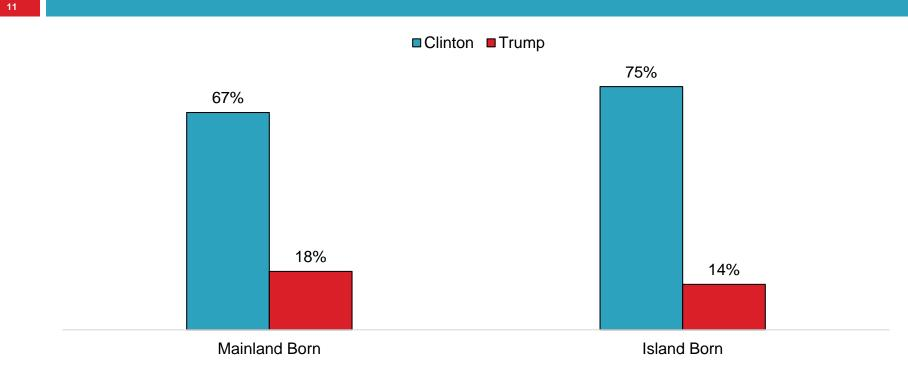
9

## **Presidential Vote**



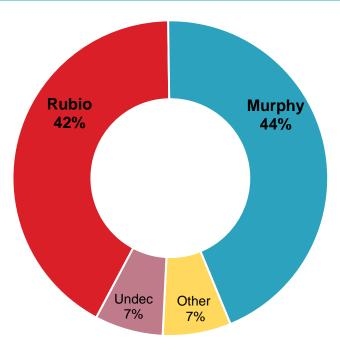
Latino Decisions

# Presidential Vote by Nativity



Latino Decisions

## Senate Vote



# Senate Vote by Nativity

■Rubio ■Murphy



Mainland Born

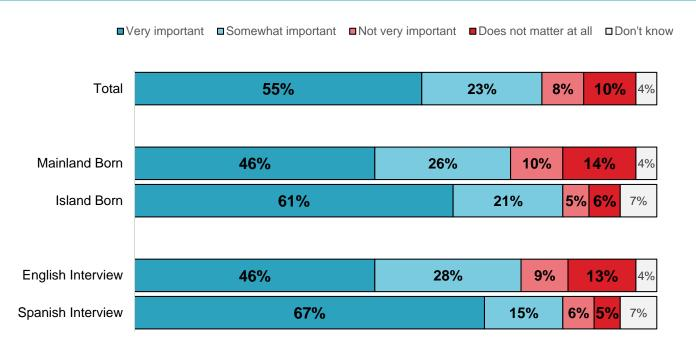
Island Born

Latino Decisions

#### Importance of Puerto Rico issues on candidate support

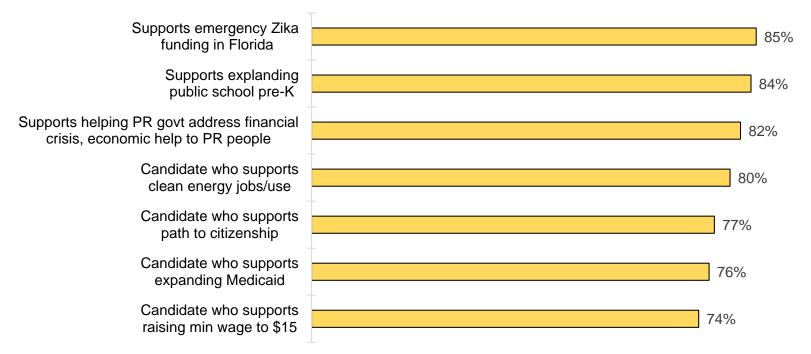
When it comes to voting, how much do you consider candidate views on Puerto Rico, and issues on the island in deciding who you will support?

Would you candidate views on Puerto Rico are....



Latino Decisions

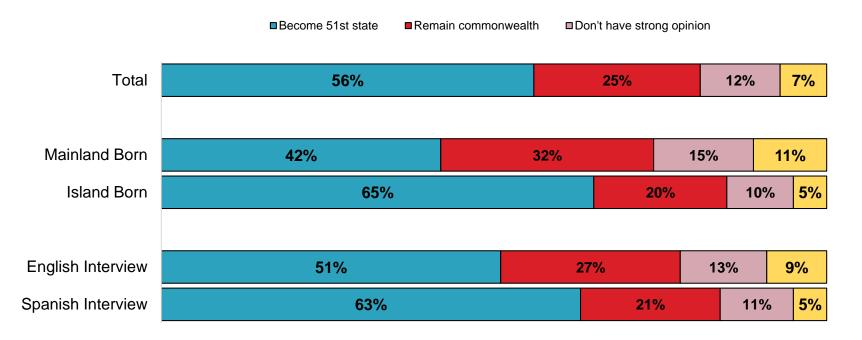
#### Support for candidates based on policy positions (percent if <u>favor</u> of candidate who takes [stated position] reported)



Latino Decisions

15

## **Preferred Puerto Rico Status**



Latino Decisions

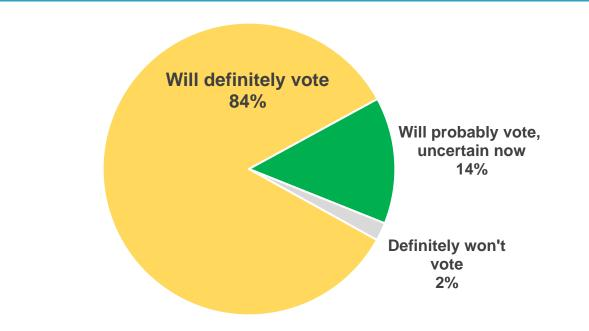
Center for American Progress Action Fund



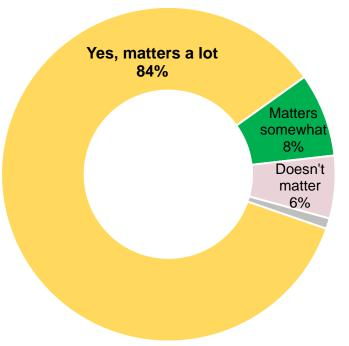
#### INTEREST AND ENGAGEMENT

# Likely Voters

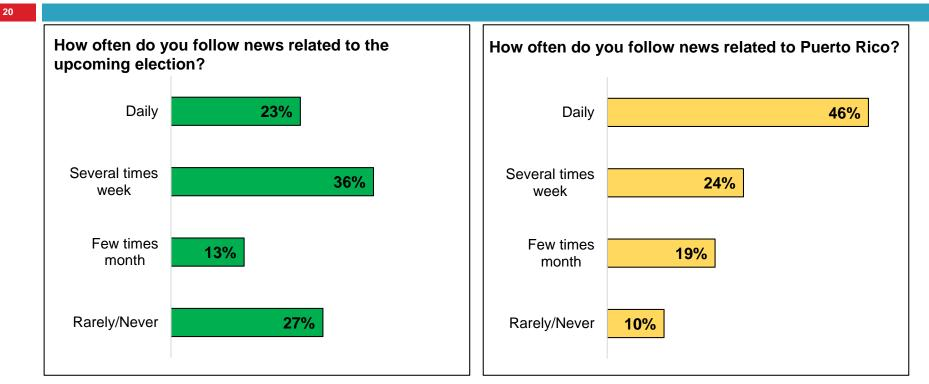
Which of the following statements about voting in November presidential election describes you best?



# In your opinion, does it matter who wins the 2016 presidential election?

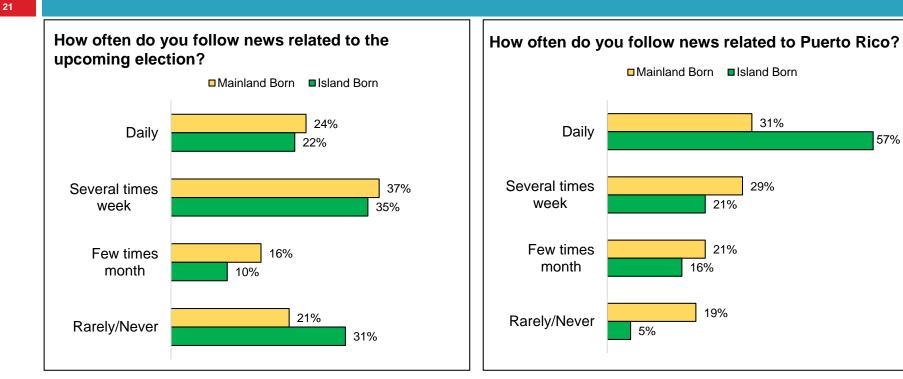


#### Attention and Engagement



Latino Decisions

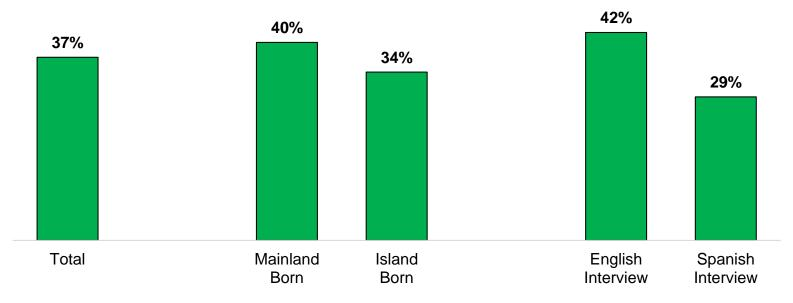
#### Attention and Engagement by Nativity



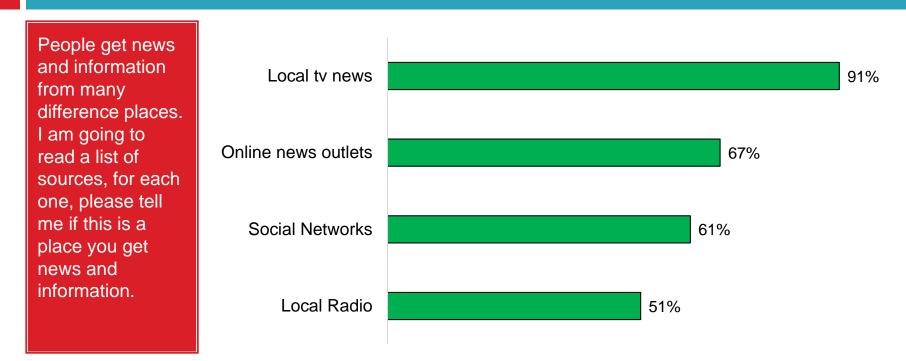
Source: CAP Action Fund (N=504; MoE +/-4.4%)

## Voter Contact by nativity and language

Over the past few months, has anyone from a campaign, political party, or community organization asked you to vote, support their candidate, or register to vote? (*Percent "YES" illustrated*)



# **News and Information Sources**

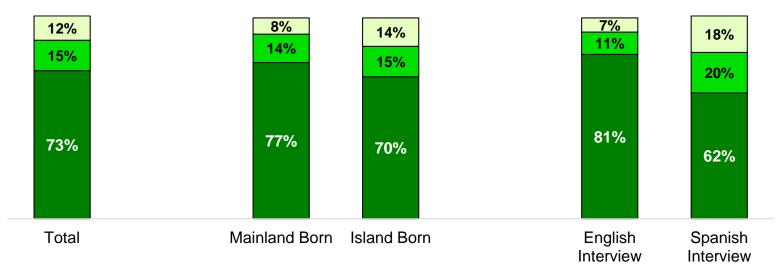


Latino Decisions

#### English language media consumption

How often do you use English language media, including online, tv, radio, and others to get news, information, and entertainment?

veek Few times month/hardly ever



Latino Decisions

#### Political Participation in Puerto Rico

(asked only of island born respondents)

