## LATINO VOTERS AND THE 2016 ELECTION



Sylvia Manzano, PhD Principal Latino Decisions

#### September 2, 2016

Latino Decisions

## Overview

#### Candidate and Party Standing

#### Immigration Impact in 2016

Attention and Engagement

## The Research

 $\succ$ 

Sponsored by

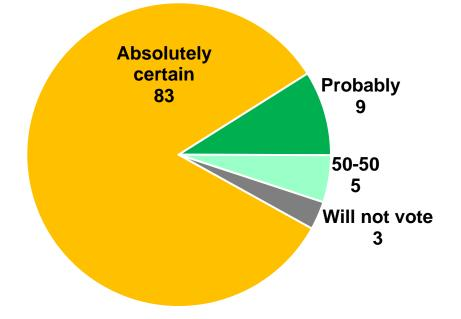
AMERICA'S **VOICE** 

Implemented by Latino Decisions

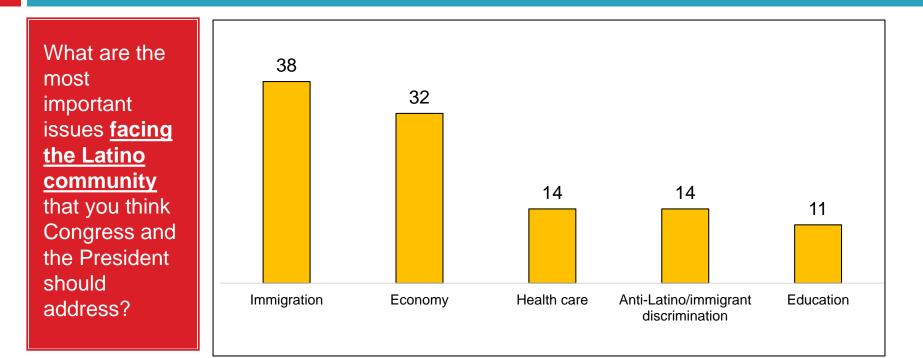
- N= 3,729 Latino registered voters
- Nationally representative of registered Latino electorate
- Conducted August 19 August 30, 2016
- Landline, cell and online blended sample
- Margin of error is +/- 1.6%
- Interview in Spanish or English at subject's discretion

# Likely Voters

What would you say the chances are that you will vote in November – are you absolutely certain you will vote, will you probably vote, are the chances 50-50, or do you think you will not vote this year?



# Most Important Issue Facing Latino Community: Immigration



## **Immigration Remains High Priority**

What are the most important issues facing the Latino community that you think Congress and the President should address? Immigration Economy 38 Immigration Economy 32 Health care 14 Health care Anti-Latino/immigrant 14 Terrorism discrimination

What are the most important issues that you think Congress and the President should address?

36

30

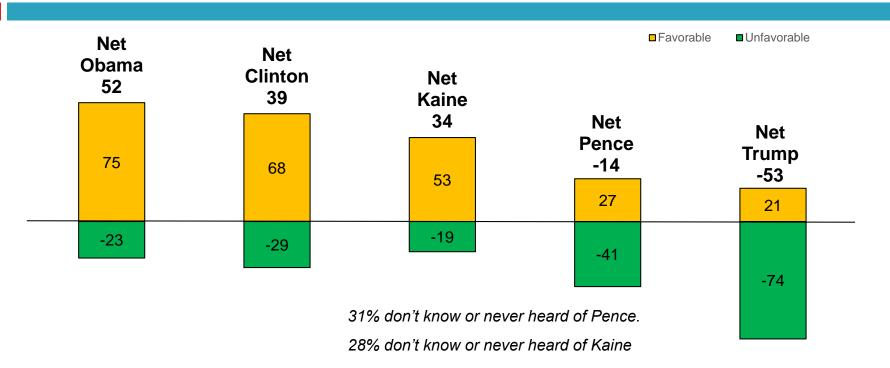


14

14

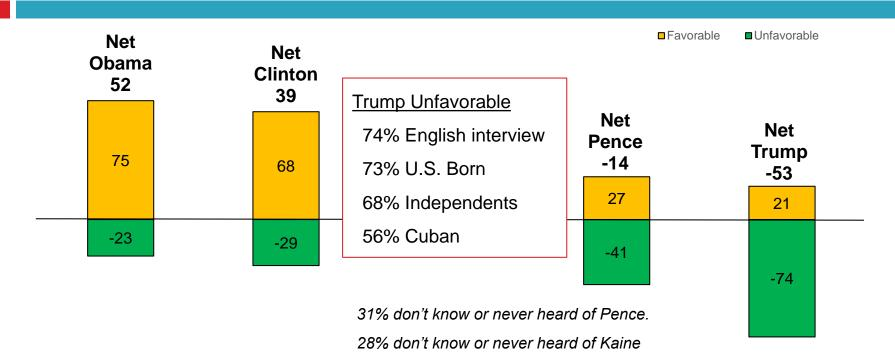
## **Favorability Indicators**

(Net, favorable, and unfavorable reported)

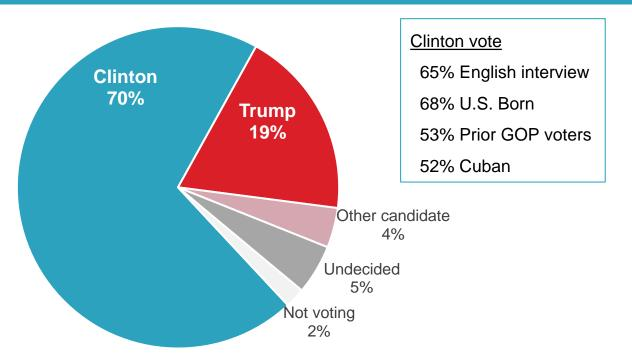


## **Favorability Indicators**

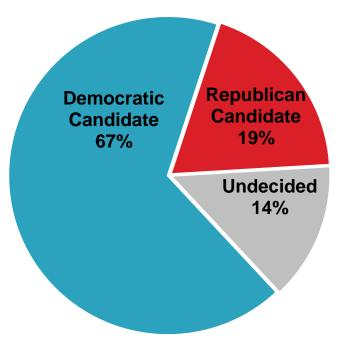
(Net, favorable, and unfavorable reported)



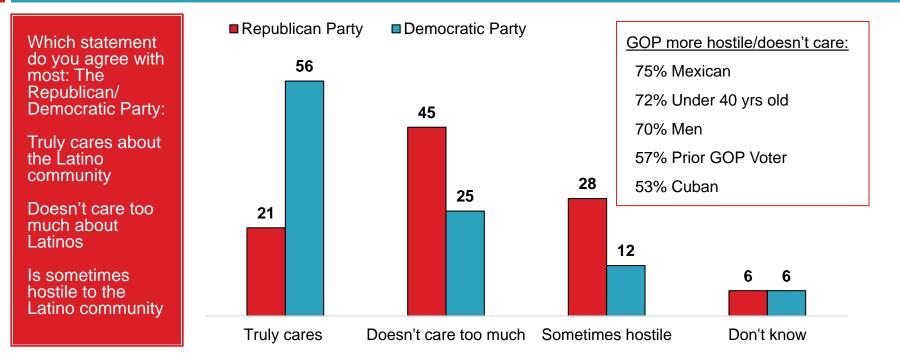
## **Presidential Vote**



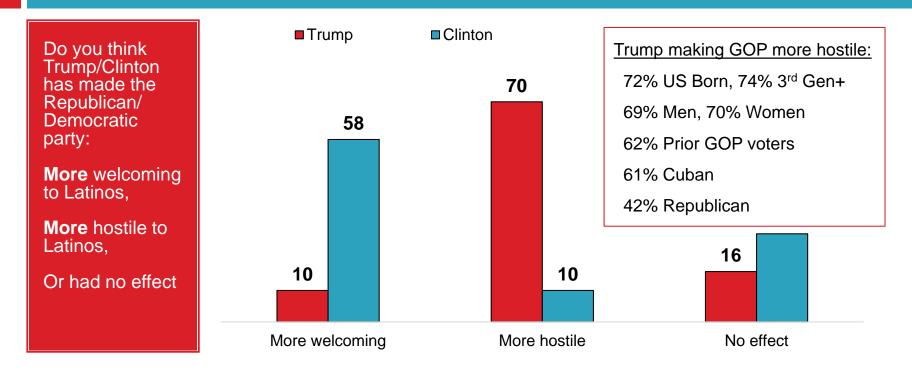
## House Vote



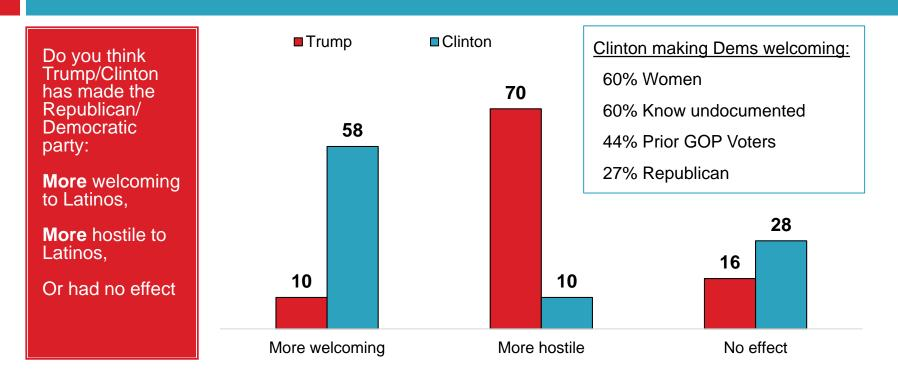
## Perceptions of Party: Interest in Latino Community



## Presidential Candidates Impact Perceptions of Party

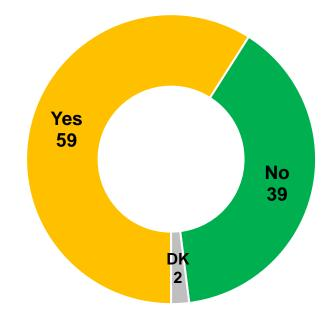


## Presidential Candidates Impact Perceptions of Party



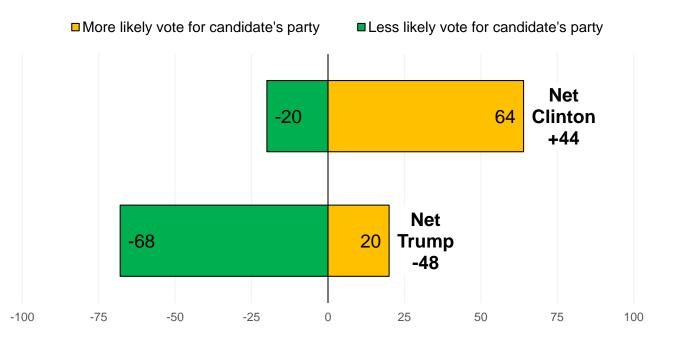
#### Latino Voter Ties to Undocumented Community

Thinking about all the people in your family, your friends, co-workers, and other people you know, do you know anyone who is an undocumented immigrant?



### Candidate Immigration Views Impact Down Ballot

Do Trump's /Clinton's views on immigrants or immigration make you more or less likely to vote for other Republican/ Democratic candidates in November?

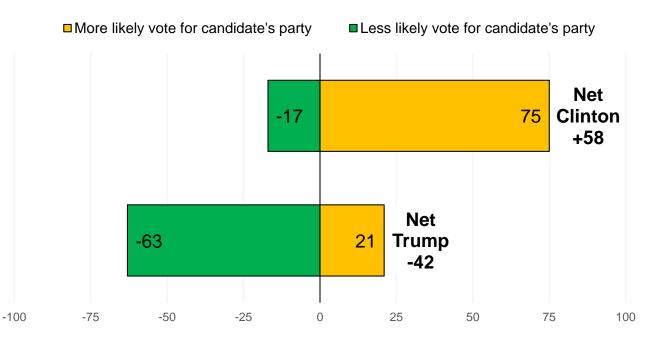


## Candidate DACA Positions Impact Down Ballot

In June 2012 President Obama announced the deferred action for childhood arrivals program -or DACA--that provides temporary legal work permits to undocumented immigrant youth, called DREAMers.

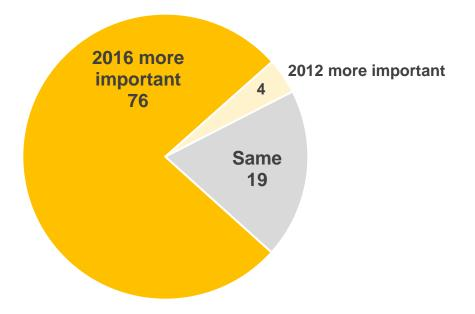
Hillary Clinton wants to continue this program./Donald Trump has promised to end this program.

Does this make you more/less likely to vote for other Republican / Democratic candidates in November?



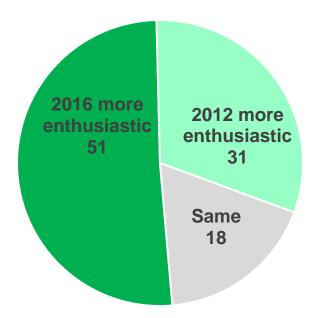
#### Voting in 2016: Important

Thinking about the upcoming 2016 presidential election, do you feel like it is MORE important that you vote in this election compared to the last presidential election, in 2012?

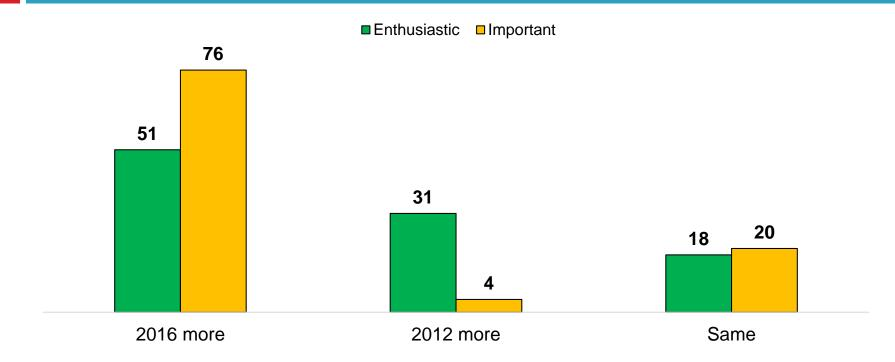


#### Voting in 2016: Enthusiasm

Thinking ahead to the November 2016 presidential election, would you say you are more enthusiastic about voting in 2016, or that you were more enthusiastic about voting back in 2012?



#### Voting in 2016: Enthusiasm and Importance

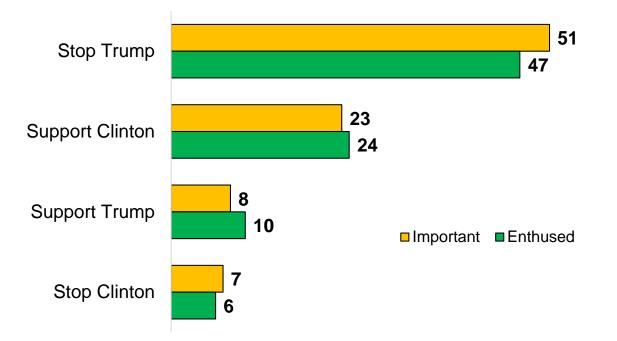


Latino Decisions

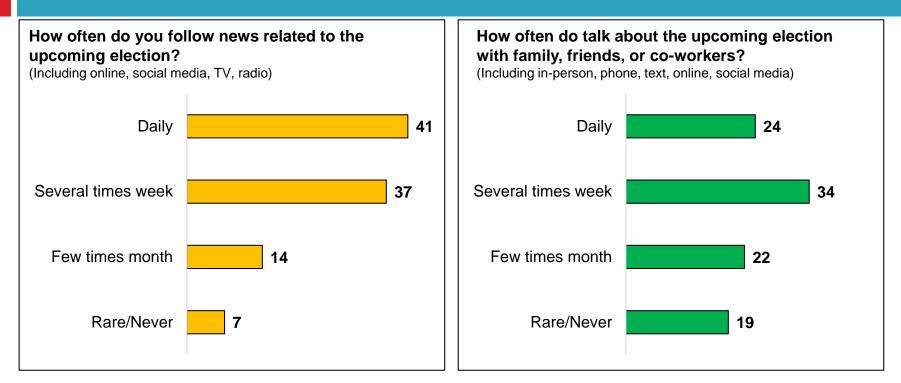
## Reasons Enthusiasm and Importance of Voting Up in 2016

What is different about 2016 that makes more important/ enthusiastic to vote this time?

[Asked of the 76% who said 2016 more important, and the 51% who said more enthused in 2016]

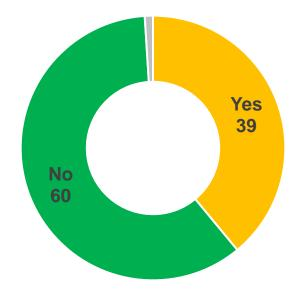


## Attention and Engagement



## **Contact and Outreach**

Over the past few months, did anyone from a campaign, political party, or community organization ask you to vote, or register to vote?



# Key Findings

- Clinton commanding lead over Trump (70/19)
- Immigration Candidate and Party Defining Issue in 2016
  - Solidifies support for Clinton, chips away Republican support
  - Spike in concern about anti-Latino/immigrant discrimination
  - 59% know undocumented immigrants
- □ Latino voters engaged, but direct outreach lags
  - **76%** more important and 51% more enthused compared to 2012
  - **58%** talk about election with friends/family several times a week
  - Only 39% contacted to date



#### TOPLINES AND CROSSTABS POSTED AT LATINODECISIONS.COM

#### JOIN US NEXT FRIDAY FOR STATE LATINO POLL RESULTS: AZ, CO, FL, NV, NC, OH, VA

